# **MOON**



**REMOTE** 

**VERTICAL CABINETS** 

















#### **OPEN OR DOORS**

- Wide range of cabinet's depth adapts to any store concept
- Evaporator in the base narrowest remote WSL cabinet with deepest shelving space for maximized TDA
- · Galvanised metal base

# MOON

Full-height vertical cabinet **MOON** is a remote cabinet with great price-quality correlation. MOON offers a great display area for dairy products, packed meat products, cold meats and fruit & vegetables and it is available with or without doors.

MOON has large selection of configuration. A wide range of cabinet's depth allows user great flexibility in selecting from 745 to 1074 mm with base shelve 800 mm. With the highest quality production techniques, MOON refrigerated cabinet provides low energy consumption, maximum visibility of the products and perfect cooling performance.

Refrigerant: R744 or HFC

#### STANDARD EQUIPMENT

- Manual night curtain
- Transparent glass doors
- Canopy LED lightning
- Thermal expansion valve
- Plastic bumper

#### MOONS:

- Glass top canopy (MOON S Open)
- Full height frameless glass doors
- High efficiency EC fans
- Stainless steel bumper

#### **CUSTOMIZATION**

- Controller options (Danfoss, Carel, Dixell, Wurm, Eliwell)
- Number of shelves
- Horizontal or vertical LED lightning (colour adapted to food group)
- Electronic expansion valve
- High efficiency EC fans
- Stainless steel bumper
- Full height frameless glass doors
- Automatic night curtain
- Sliding doors
- Complete stainless steel interior version
- Endwalls/Intermediate blind, panoramic, mirrored
- A variety of interior / exterior colour options

Accessories: wine shelves, meat hangers, front risers, vertical and shelf dividers, shelf and base grids, , etc.

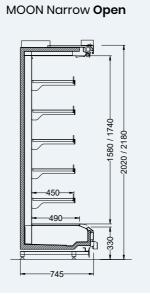
2 RETAIL SYSTEM | PRODUCT

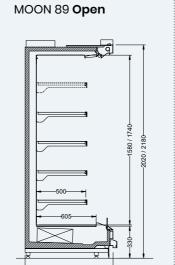


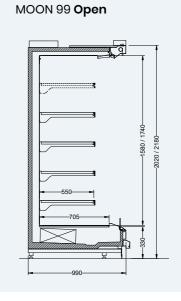


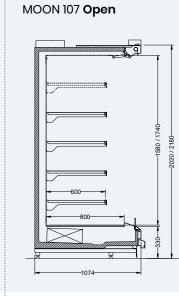
# MOON Open

- Metal top canopy a variety color options available
- Temperature class: M1 / M2 / H1





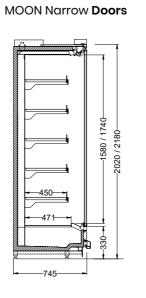


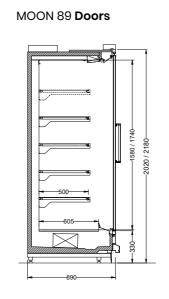


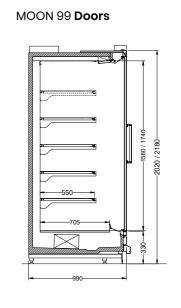


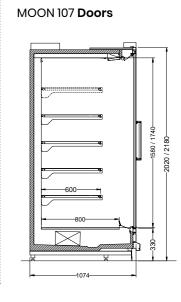
## **MOON Doors**

- Transparent glass doors high visibility of products
- Temperature class: M0 / M1 / M2 / H1









				Lenght (mm)				Head Piece Lenght (mm)		Temperature class*			
Height (mm)	Vizual display (mm)	Depth (mm)	Shelf depth (mm)	1250	1875	2500	3750	1955	2210	МО	M1	M2	Н1
2020	1580	745	450	√	√	✓	√	$\checkmark$	√	Doors	Open Doors	Open Doors	Open Doors
		889	500	√	√	✓	√	√	√				
		989	550	√	√	√	√	$\checkmark$	$\checkmark$				
		1074	600	✓	√	✓	√	√	√				
2180	1740	745	450	√	√	✓	√	$\checkmark$	$\checkmark$	Doors	Open Doors	Open Doors	Open Doors
		889	500	✓	√	✓	✓	√	$\checkmark$				
		989	550	√	√	√	√	$\checkmark$	$\checkmark$				
		1074	600	✓	✓	✓	✓	√	√				



## **MOON Headcase**

- Ideal finish of back to back MOON wall cabinets
- Meeting the need for central layout positioning
- Ideal for large store formats
- Available in Open or Door version

## **MOON FV**

- Perfect display of fruit or vegetables
- Preserving produce freshness through optimal air circulation
- Tilted shelves for easy product accessibility
- Maximum visibility due to top mirror reflection

MOON Headcase MOON FV

